

3 PROPOSED TOILET BLOCK ELEVATION 1
1:100

1:100



5 PROPOSED TOILET BLOCK ELEVATION 3
1:100
1:100

IM IM
IM
IIVI
IM
AUTHOR

k20 Architecture			
	KZU AICIIILECLUIE	1, S	
	contract documentation	W (

1/126 Bank Street,
South Melbourne, Victoria 3205
+61 9699 4440
melboffice@k20architecture.com
www.k20architecture.com
© Copyright k20.AU PTY LTD

MULGRAVE RESERVE PAVILION

ADDRESS 140 GARNETT ROAD, WHEELERS HILL 3150

CLIENT CITY OF MONASH

NOTE IMPORTANT

THIS DRAWING IS TO BE READ IN CONJUNCTION WITH ALL OTHER CONTRACT DOCUMENTATION AND PROJECT SPECIFICATIONS PRIOR TO COMMENCEMENT OF ANY WORKS. ANY DISCREPANCIES ARE TO BE REPORTED TO THE SUPERINTENDENT FOR CLARIFICATION.

CONTRACTOR IS TO PROVIDE ALL ITEMS AS IMPLIED WITHIN THIS DOCUMENTATION INCLUDING ALL NECESSARY SUPPORT AND ACCESSORIES AS REQUIRED FOR COMPLETENESS.

DO NOT SCALE FROM THESE DRAWINGS. ALL DIMENSIONS TO BE VERIFIED ON SITE AND ANY DISCREPANCIES MUST BE REPORTED TO THE SUPERINTENDENT IMMEDIATELY BEFORE COMMENCING CONSTRUCTION OR SHOP DRAWINGS.

ALL 3D IMAGING USED IN THESE DRAWINGS IS INDICATIVE ONLY. ANY 3D IMAGING IS SHOWN FOR

COORDINATION PURPOSES ONLY.

PRELIMINARY NOT FOR CONSTRUCTION

DRA

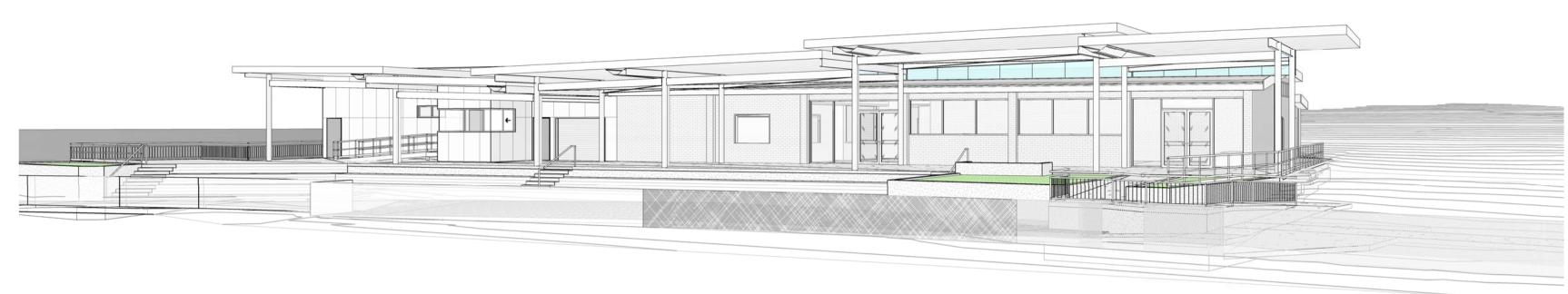
TENDER

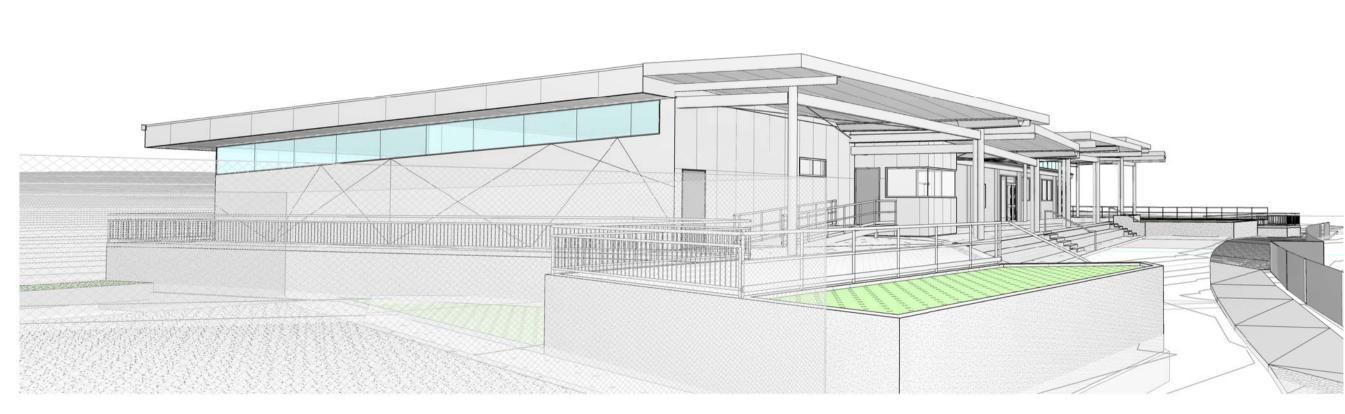
TOILET BLOCK WORKS

	DRAWING No.	A-A9.01	REVISION	T03	
1	PROJECT No.	0435MULG	SCALE @ A1	1:100	
	AUTHOR	RJM	DATE	17/06/21	

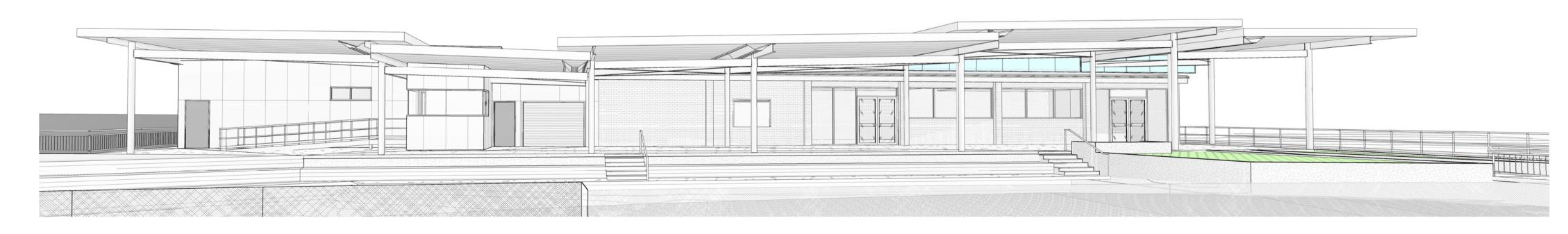








3 PROPOSED_ SOUTH-EAST CORNER



4 PROPOSED_EAST ELEVATION

T03	25/06/2021	ISSUE FOR TENDER	IM
T02	22/06/2021	ISSUE FOR APPROVAL	IM
T01	11.06.2021	ISSUE FOR APPROVAL	IM
T00	31.05.2021	TENDER ISSUE TO SRV	IM
REV	DATE	DESCRIPTION	AUTHOR

SCALE @ A1

DATE

17/06/21



1/126 Bank Street, South Melbourne, Victoria 3205 +61 9699 4440 melboffice@k20architecture.com

MULGRAVE RESERVE PAVILION

140 GARNETT ROAD, WHEELERS HILL 3150

CITY OF MONASH

NOTE IMPORTANT

THIS DRAWING IS TO BE READ IN CONJUNCTION WITH ALL OTHER CONTRACT DOCUMENTATION AND PROJECT SPECIFICATIONS PRIOR TO COMMENCEMENT OF ANY WORKS. ANY DISCREPANCIES ARE TO BE REPORTED TO THE SUPERINTENDENT FOR CLARIFICATION.

CONTRACTOR IS TO PROVIDE ALL ITEMS AS IMPLIED WITHIN THIS DOCUMENTATION INCLUDING ALL NECESSARY SUPPORT AND ACCESSORIES AS REQUIRED FOR COMPLETENESS.

DO NOT SCALE FROM THESE DRAWINGS. ALL DIMENSIONS TO BE VERIFIED ON SITE AND ANY DISCREPANCIES MUST BE REPORTED TO THE SUPERINTENDENT IMMEDIATELY BEFORE COMMENCING CONSTRUCTION OR SHOP DRAWINGS.

ALL 3D IMAGING USED IN THESE DRAWINGS IS INDICATIVE ONLY. ANY 3D IMAGING IS SHOWN FOR COORDINATION PURPOSES ONLY.

	-
PRELIMINARY -	
NOT FOR CONSTRUCTION	
NOT FOR CONCINCOTION	

TENDER

DRAWING	3D VIEWS	
DRAWING No.	A-A10.00	
PROJECT No.	0435MULG	

AUTHOR RJM